



#### Social Guide. An introduction to The Ashmolean Museum for primary school groups coming for a Roman Britain session.



I am going to The Ashmolean Museum. Inside the Museum are objects and artworks from different places and times. The Museum is a very large building.

# When I visit with my school I will enter through the St Giles entrance.



### I will walk through some glass doors.




# There is a friendly person on the left who is there to make sure everything is kept safe.



## There are some doors down to the Learning Centre and also a lift.



#### I will go down the stairs past some toilets.




### I can leave my things in the lunch room.



### There are coat hooks and a tub for my bag and lunch.



## I can use the stairs to go from the Lunch room.



### This is the Atrium. There are stairs to different floors in the Museum.



#### Or I can use the lift.



Around the Museum, there are people who will help me and show me the way. They also keep the art and objects safe.



If I have any questions about anything I can ask any of the adults who work in the Museum. To get to the Rome galleries I will use the stairs or the lift. There are lots of stairs to all the different galleries.



The first room I will visit has lots of Ancient Roman objects.




I will even get to touch some real Ancient Roman objects with a small group of children from my class. I will also visit a gallery full of statues of famous Roman people.



There is shop where I can buy things if my teacher can take us.



When I want to leave, I can go through doors to the Learning Centre to collect my things.



#### I can visit the Museum again if I want to.



Social Guide to the Museum Primary School 'Roman Britain' session 25/09/2019